PMEX UPDATE





WTI

87.11 1.95%

Entry	Stoploss	Take Profit		
86.56 - 87.03	85.80	88.12 - 89.85		

The scrip is trading aboce its 50DMA. The RSI resides at 49.



GOLD 1,951.15

0.80%

Take Profit Entry Stoploss 1940.28 - 1946 1,932.4 1963 - 1969

BUY

The scrip is trading above its 50 DMA. The RSI resides at 62.



910.2 0.64%

Take Profit Entry Stoploss 904.3 - 906.89 902.12 913.44 - 922.24

BUY

The scrip is trading above its 50 MA (4-hourly). The RSI resides at 52.

	COPPER	813170	BUY				
臺	COPPER	RISK	Entry Stoploss Take Profi				
	3.61	0.54%	3.5993 - 3.605	3.57	3.6237 - 3.633		

The scrip is trading below its 50DMA. The RSI resides at 44.

DOW	MESTUR	BUY				
	DOW	RISK	Entry	Stoploss	Take Profit	
	34,122 -0.06%	33992 - 34050	33,848	34224 - 34276		

The index is trading below its 50 DMA. The RSI resides at 56.



BRENT

91.44

1.71%

	ВОТ	
Entry	Stoploss	Take Profit
90.66 - 91.06	89.99	92.43 - 93.41

The scrip is trading above its 50DMA. The RSI resides at 43.



GAS 3.07

0.39%

SELL Entry **Stoploss** 3.116 - 3.096 3.16

Take Profit 3.031 - 3.007

The scrip is trading below its 50 MA (4-hourly). The RSI resides at 35.



SILVER 23.30

1.18%

Entry Stoploss 23.014 - 23.148 22.82

Entry

4376.44 - 4390.62

Take Profit 23.389 - 23.619

Take Profit

4415.86 - 4428.7

The scrip is trading above its 50MA (4-hourl). The RSI resides at 57.



COTTON

S&P 500

4,396

83.05

-0.10%

SELL Entry Stoploss Take Profit 83.91 - 83.5 84.27 82.86 - 82.57

BUY

Stoploss

4,355

BUY

The scrip is trading below its 50DMA. The RSI resides at 37.

The index is trading below its 50DMA. The RSI resides at 50.

-0.14%


Abbasi and Company (Private) Limited

PMEX UPDATE



NASDAQ /	-0.20%	SELL			
NASDAQ		Entry	Stoploss	Take Profit	
15,211 -0		15258 - 15238	15,357	15163 - 15091	

The index is trading on its 50 MA (4-hourly). The RSI resides at 47.



The index is trading above its 50 MA (4-hourly). The RSI resides at 46.

The index is trading above its 50 MA (4-hourly). The RSI resides at 56.

 GBP-USD	RISK 0.06%	BUY				
GBP-03D		Entry	Stoploss	Take Profit		
1.2185		1.2155 - 1.2166	1.2115	1.2213 - 1.2252		

The index is trading below its 50 MA (4-hourly). The RSI resides at 38.

Maior Headlines

Oil prices edge higher ahead of Biden Middle East trip

Oil prices edged higher on Tuesday as investors wait to see if In a market characterized by volatility, Apple Inc. U.S. diplomatic efforts and a trip by President Joe Biden to widening. Brent crude futures settled up 25 cents to \$89.90 a barrel. U.S. West Texas Intermediate crude (WTI) was unchanged at \$86.66. Oil prices fell earlier in the session when Richmond Federal Reserve Bank chief see more...

Gold steadies ahead of China Q3 GDP data, more Fed cues

Gold prices steadied after early declines on Tuesday as markets hunkered down before several upcoming cues on the U.S. economy, as well as a series of addresses from Federal Reserve officials. While the vellow metal saw strong gains after the onset of the Israel-Hamas war pushed investors. see more...

Apple shares continue downward trend in volatile market

(NASDAQ:AAPL) shares marked a third consecutive day of Israel will prevent the conflict in the Middle East from losses on Tuesday, falling 0.88% and closing notably below its yearly high. This performance was weaker compared to other tech giants such as Microsoft Corp (NASDAQ:MSFT) and Alphabet (NASDAQ:GOOGL) Inc. (NASDAQ:GOOG), which experienced minimal decrease and minor rise see more...

USD/JPY remains capped below the 150.00 mark, investors await UK CPI Preview: Soft inflation could increase odds of another BoE the Japanese CPI data

The USD/JPY pair remains confined in a narrow range around 149.75 during the early Asian trading hours on Wednesday. A surge in US Treasury bond yields underpinned the major pair. At nearly the 150.00 mark, see more...

EUR/USD Price Analysis: Maintains position near 1.0570 ahead of Eurozone CPI

EUR/USD trades lower around the 1.0570 level aligned with the major support at the 1.0550 level, during the Asian session on Wednesday. Investors await the final reading of the Eurozone Harmonized Index of Consumer Prices for September, which is expected to remain consistent. The weekly low at 1.0508 may serve as. see more...

pause in November

The all-important Consumer Price Index (CPI) data from the United Kingdom (UK) for September will be published by the Office for National Statistics (ONS) on Wednesday. Speaking at the Institute of International Finance Annual see more...

Abbasiand Company (Private) Limited

SELL **USD-JPY** Entry Stoploss Take Profit 149.66 149.9 - 149.82 150.42 149.4 - 149.07

^{*} The risk meter is the graphical representation of the probability of the success of the trading signal.

ECONOMIC CALENDAR



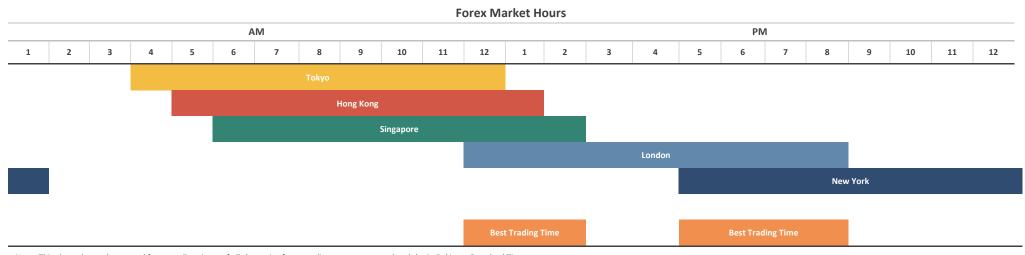
Event	Dates	Time	Currency	Importance	Actual	Forecast	Previous
Core Retail Sales (MoM) (Sep)	17-Oct-23	5:30 PM	USD	High Volatility	0.6%	0.20%	0.90%
Retail Sales (MoM) (Sep)	17-Oct-23	5:30 PM	USD	High Volatility	0.7%	0.30%	0.80%
GDP (YoY) (Q3)	18-Oct-23	7:00 AM	CNY	High Volatility		4.40%	6.30%
CPI (YoY) (Sep)	18-Oct-23	11:00 AM	GBP	High Volatility		6.50%	6.70%
CPI (YoY) (Sep)	18-Oct-23	2:00 PM	EUR	High Volatility		4.30%	5.20%
Building Permits (Sep)	18-Oct-23	5:30 PM	USD	High Volatility		1.455M	1.541M
Crude Oil Inventories	18-Oct-23	7:30 PM	USD	High Volatility			10.176M
Initial Jobless Claims	19-Oct-23	5:30 PM	USD	High Volatility		213K	209K
Philadelphia Fed Manufacturing Index (Oct)	19-Oct-23	5:30 PM	USD	High Volatility		-6.4	-13.5
Existing Home Sales (Sep)	19-Oct-23	7:00 PM	USD	High Volatility		3.89M	4.04M
Fed Chair Powell Speaks	19-Oct-23	9:00 PM	USD	High Volatility			

Source: Investing.com

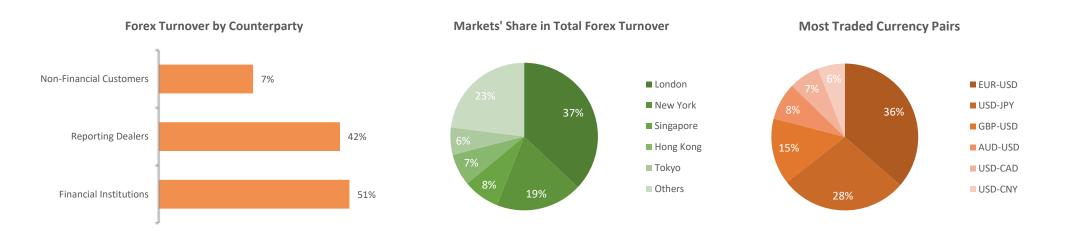
Abbasiand Company (Private) Limited

FOREX MARKETS' STATISTICS





Note: This chart shows the normal forex trading times of all the major forex trading centers across the globe in Pakistan Standard Time.



Sources: ACPL Research, Forexmarkethours, Dailyfx, Ig

Abbasiand Company (Private) Limited 4

DISCLAIMER

This report has been prepared by Abbasi and Company (Private) Limited and is provided for information purposes only. Abbasi and Company (Private) Limited (ACPL) is engaged in brokerage business of commodities futures in Pakistan and to provide the trading/ execution facility on Pakistan Mercantile Exchange (PMEX). There is risk of loss in trading in derivatives (futures). The author, directors and other employees of Abbasi and Company (Private) Limited and its affiliates cannot be held responsible for any loss in trading. Futures; futures on margin carries a high level of risk and may not be suitable for all investors. The high degree of leverage can work against the investor/ traders. Before deciding to invest in Commodity derivatives, you should carefully consider your investment objectives, level of experience, and risk appetite. The possibility exists that you could sustain a loss of some or all of your initial investment and therefore you should not invest money that you cannot afford to lose. You should be aware of all the risks associated with futures trading in commodities and other financial products. We take no responsibility for any loss made in investment on any instruments through us. In any event Abbasi and Company (Private) Limited, its affiliates, agents will not be liable to anyone for any loss made or action taken for investment/ trading. Abbasi and Company (Private) Limited, its affiliates, directors and employees cannot be held responsible for any loss in trading due to any problem in connectivity; failure of system; technical problem in the software or any other reason whatever.

All the reports/ recommendations/ trading calls/ opinions are advisory in nature and contains the opinions of the author, which are not to be construed as investment advices. The author, directors and other employees of Abbasi and Company (Private) Limited and its affiliates cannot be held responsible for the accuracy of the information presented herein or for the results of the positions taken based on the opinion

Derivatives trading involve substantial risk. The valuation of the underlying may fluctuate, and as a result, clients may lose their entire original investment. In no event should the content of this research report be construed as an express or an implied promise, guarantee or implication by, or from, Abbasi and Company (Private) Limited that you will profit or that losses can, or will be, limited in any manner whatsoever. Past results are no indication of future performance. The information provided in this report is intended solely for informative purposes and is obtained from sources believed to be reliable. Information is in no way guaranteed. No guarantee of any kind is implied or possible where projections of future conditions are attempted. Investments in securities market are subject to market risks, read all the related documents carefully before investing.

All rights reserved by Abbasi and Company (Private) Limited. This report or any portion hereof may not be reproduced, distributed, or published by any person for any purpose whatsoever. Nor can it be sent to a third party without prior consent of Abbasi and Company (Private) Limited. Action could be taken for unauthorized reproduction, distribution, or publication.

The research analyst, primarily involved in the preparation of this report, certifies that (1) the views expressed in this report accurately reflect his/her personal views about the subject commodity/index /currency pair and (2) no part of his/her compensation was, is or will be directly or indirectly related to the specific recommendations or views expressed in this report.

DISCLOSURE

Following exchange rates are used to convert investment and profit values:

USD/PKR: 277.03

JPY/PKR: 1.85

To arrive at our Target Price, Abbasi & Company (Private) Limited uses following methods:

- Technical Analysis
- Fundamental Analysis

Furthermore, profit and returns are inclusive of all expenses including PMEX Fee, ACPL Fee & Sales Tax

RESEARCH DISSEMINATION POLICY

Abbasi & Company (Private) Limited endeavors to make all reasonable efforts to disseminate research to all eligible clients in a timely manner through either physical or electronic distribution such as email, fax mail etc. Nevertheless, all clients may not receive the material at the same time.

PREPARED BY

Haroon Abdul Razzaq Phone: (+92) 42 38302028 Ext: 116

Abbasiand Company (Private) Limited

Email: haroon@abbasiandcompany.com

RESEARCH DEPARTMENT

6 - Shadman, Lahore Phone: (+92) 42 38302028; Ext: 116, 117 Email: research@abbasiandcompany.com web: www.abbasiandcompany.com

HEAD OFFICE

6 - Shadman, Lahore Phone: (+92) 42 38302028 Email: support@abbasiandcompany.com web: www.abbasiandcompany.com